

## Distinctive Characteristics

High insulating material for 16mm CKM models withstands over 15 kilovolts of electrostatic discharge, thus providing antistatic feature.

Rugged, die cast housing 19mm CKL models designed for higher security requirements.

Vertically rotating switching mechanism combines with self-cleaning sliding contacts for high reliability and long operating life.

16mm and 19mm diameter bushings available.


CKL and CKM on-off-on models with tubular keys have push-and-lock mechanism which allows contactor to drop and slide over stationary contacts.

Available in both flat and tubular key styles; flat key is reversible for easier setting.


Epoxy sealed terminals prevent entry of flux and other contaminants.

Interior construction provides seal for contact area.

High dielectric strength of 1,500 volts between contacts and case.



Actual Size CKM with Tubular Key





# General Specifications

#### **Electrical Capacity (Resistive Load)**

Power Level: 3A @ 250V AC

Other Ratings

Contact Resistance: 20 milliohms maximum

Insulation Resistance: 1,000 megohms minimum @ 500V DC

**Dielectric Strength:** 1,000V AC minimum between contacts for 1 minute minimum;

1,500V AC minimum between contacts & case for 1 minute minimum

Mechanical Life: 30,000 cycles minimum Electrical Life: 10,000 cycles minimum

Static Capability: Withstands 15 kilovolts minimum ESD minimum (for CKM models only)

**Nominal Operating Torque:** 16mm Bushing (CKM models):

.04 mNm (5.67 oz•in) for Flat Key .08 mNm (11.33 oz•in) for Tubular Key

19mm Bushing (CKL models): .05 mNm (7.08 oz•in) for Flat Key .07 mNm (9.91 oz•in) for Tubular Key

Contact Timing: Break-before-make

**Angle of Throw:** 90° for 2-position & 45° for 3-position

**Materials & Finishes** 

**Keys for CKM:** Brass with nickel plating with ABS handle Brass with nickel plating for tubular key;

brass with chrome plating for flat key

**Housing/Bushing:** Glass fiber reinforced PBT for CKM models;

zinc alloy with chrome plating for CKL

Base: LCP (Liquid Crystal Polymer)

Contact Terminals: Copper with silver plating Copper with silver plating

Movable Contactor: Copper Silver

**Environmental Data** 

Operating Temperature Range: -25°C through +70°C (-13°F through +158°F)

Humidity: 90 ~ 95% humidity for 240 hours @ 40°C (104°F) for CKM;

90 ~ 95% humidity for 96 hours @  $40^{\circ}$ C ( $104^{\circ}$ F) for CKL

Vibration: 10 ~ 55Hz with peak-to-peak amplitude of 1.5mm for CKM or 0.7mm for CKL traversing the

frequency range & returning in 1 minute; 3 right angled directions for 2 hours

Shock: 50G (490m/s²) acceleration for CKM; 30G (294m/s²) acceleration for CKL; (CKM & CKL tested

in 6 right angled directions, with 5 shocks in each direction)

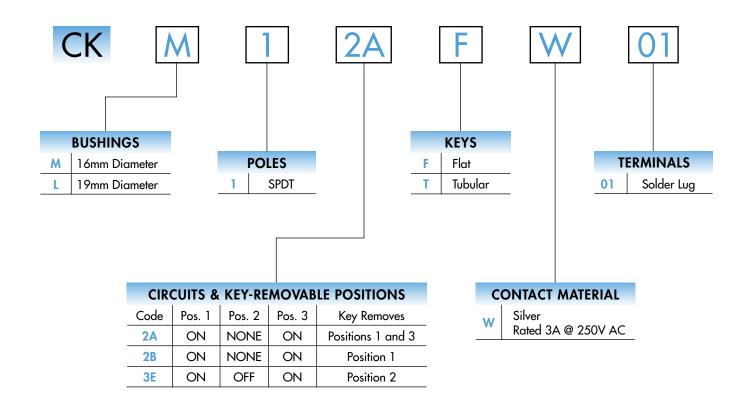
Installation

Mounting Torque: 1.5 Nm (13.28 lb•in) maximum

**Soldering Time & Temperature:** Manual Soldering: See Profile A in Supplement section.




## TYPICAL SWITCH ORDERING EXAMPLE



#### **DESCRIPTION FOR TYPICAL ORDERING EXAMPLE**

CKM12AFW01



## POLES, CIRCUITS & KEY-REMOVABLE POSITIONS

i dela, diktoria di kerikema (Abeli i dalilaria									
Pole &		Key Positions			Connected Terminals (Terminal numbers are on switch)			_	<ul><li> = Key Removable</li><li> = Not Removable</li></ul>
Throw	Model	Pos 1	Pos 2	Pos 3	Pos 1	Pos 2	Pos 3	Schematic	<pre></pre>
SPDT	CKM12A CKL12A	ON	NONE	ON	COM-1		COM-2	COM 1 2	POS 1 • 3
SPDT	CKM12B CKL12B	ON	NONE	ON	COM-1		COM-2		POS 1
SPDT	CKM13E CKL13E	ON	OFF	ON	COM-1	OPEN	COM-2	COM O P 2	POS1 9 3

#### **KEYS**



#### Flat Key

#### AT4147 for CKM 16mm

Brass with Nickel Plating key base & ABS key handle AT4153 for CKL 19mm

Brass with Chrome Plating (crosshatch texture on handle)

One key provided with each switch (no master key available)
For ordering additional keys, indicate the same key
number that is engraved on the face of your switch.

Randomly assigned key number (001 through 010 for CKM models & 001 through 025 for CKL models).

Typical Key Ordering Example: AT4153-001



#### Tubular Key

(must be pressed inward to actuate)

#### AT4146 for CKM 16mm

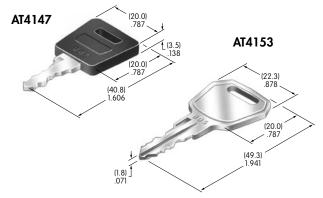
Brass with Nickel Plating key base & ABS key handle
AT4152 for CKL 19mm

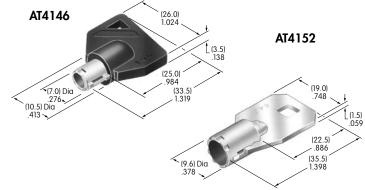
Brass with Nickel Plating (smooth)

One key provided with each switch (no master key available)
For ordering additional keys, indicate the same key
number that is engraved on the face of your switch.

Randomly assigned key number (001 through 025 for CKM models & 001 through 050 for CKL models).

Typical Key Ordering Example: AT4146-001





## **CONTACT MATERIALS, RATINGS & TERMINALS**

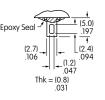


Silver over Silver Power Level 3A @ 250V AC



**Solder Lug Terminals** 

Solder Lug Terminal for CKM







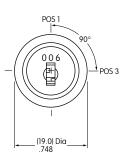


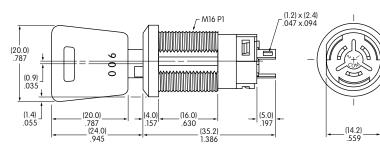
## TYPICAL SWITCH DIMENSIONS

### 16mm Bushing • Flat Key

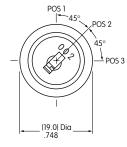


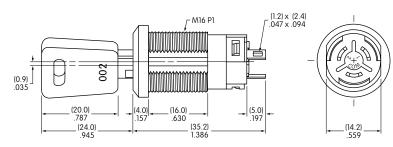
90° Angular Throw





45° Angular Throw



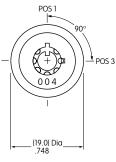


#### CKM12AFW01

#### 16mm Bushing • Tubular Key



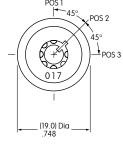
90° Angular Throw

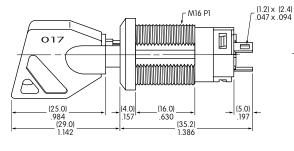


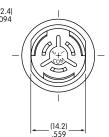
(1.2) x (2.4) (1.0) (1.2) x (2.4) (1.40) (1.60) (1.50) (1.

2.4)

45° Angular Throw



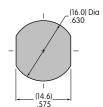




#### CKM13ETW01

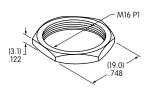
#### PANEL CUTOUT & STANDARD HARDWARE FOR 16MM BUSHING

Maximum Effective Panel Thickness: .469" (11.9mm)



#### AT016 16mm Hex Mounting Nut for CKM

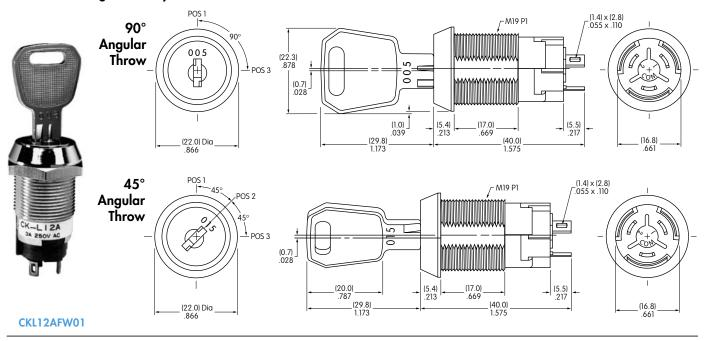
1 included with each switch Brass with nickel plating



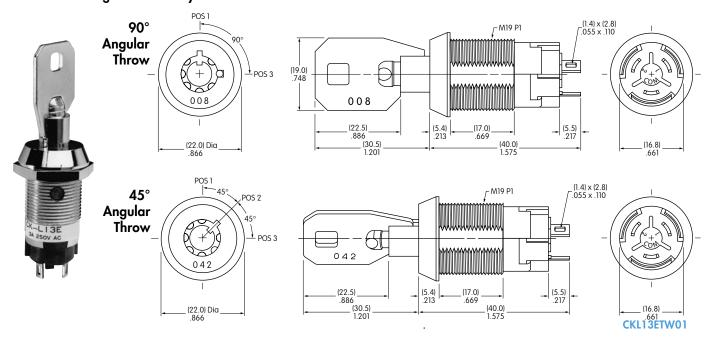


## TYPICAL SWITCH DIMENSIONS

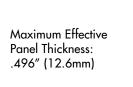
### 19mm Bushing • Flat Key

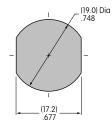


#### 19mm Bushing • Tubular Key



#### PANEL CUTOUT & STANDARD HARDWARE FOR 19MM BUSHING





#### AT019 19mm Hex Mounting Nut for CKL

1 included with each switch Brass with nickel plating

